## How to Place a Take-Out Order Online

With CaterTrax online ordering, you can place a Take-Out order any time, on any device.



Follow the steps below for a quick and easy way to manage your Take-Out orders. With an online account, you gain access to place and modify Take-Out orders.

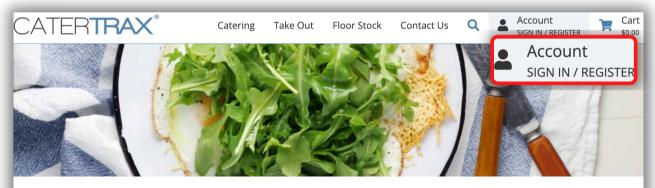
#### **GET STARTED**

To start, visit your CaterTrax website.

- 1. Click **ACCOUNT SIGN IN/REGISTER** in the top right corner of the homepage.
- 2. Existing users, enter your registered Last Name, Email, and Password, then click Sign In.

(Figure 1)

#### Figure 1 - Accessing Online Ordering Account



#### Welcome to CaterTrax

#### Sign in or Register

Sign in to your account to start a new order or manage your existing orders, or get started by registering for an account



## How to Place a Take-Out Order Online

#### **GET STARTED**

To start, visit your CaterTrax website.

- 1. Click **ACCOUNT SIGN IN/REGISTER** in the top right corner of the homepage.
- 2. New users, click **Need an Account?** and complete the necessary fields and click

#### **Continue**. (Figure 2)

Sign in or Register			Last Name		>
Sign in to your existing orders	New Customers	Previous Customers	Enc. ell	Descurad	
0	*Requ *First Name:	ired fields	Email	Password Password	❷ Sign In
	*Last Name:			Figure 2 - Registerir Ordering Account	-
	Department:				
	*Email:				
	*Phone:		No	<b>te</b> : Any field with	an
	Cell Phone:		aste	erisk symbol * is	
	*Password:			uired in order to	
	Minimum 10 characte character, 1 number,		con	nplete registratio	n.
	*Re-enter Password	d:			
	Join our mailing Lis	:			
	Co	ntinue			

© Copyright 2022 CaterTrax, Inc. All rights reserved. This document may not be copied in part or full without express written permission from CaterTrax, Inc. All violations will be prosecuted to the fullest extent of the law.

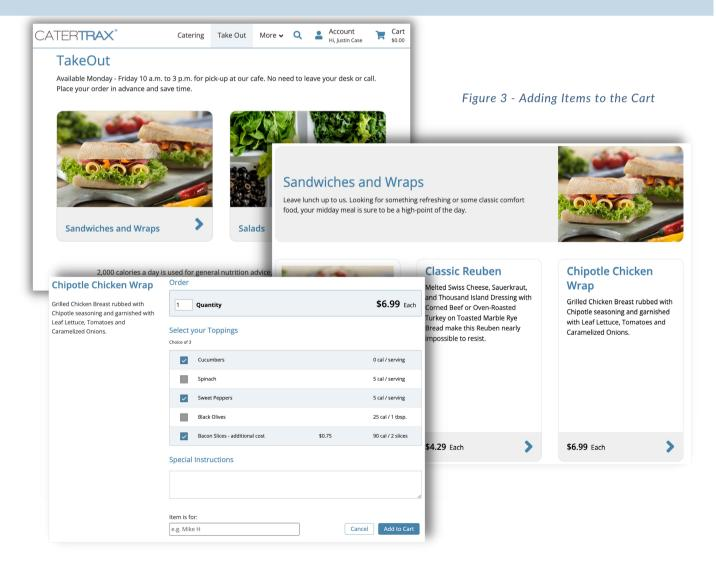


#### **CREATE A NEW ORDER**

Make sure you are logged into your account.

- 1. Choose your Take-Out menu from the listed selections.
- 2. Browse the menu and select the item(s) you want to order; Items will be organized by

categories. (Figure 3)



© Copyright 2022 CaterTrax, Inc. All rights reserved. This document may not be copied in part or full without express written permission from CaterTrax, Inc. All violations will be prosecuted to the fullest extent of the law.

## How to Place a Take-Out Order Online

#### **ORDER CHECK OUT**

Make sure you are logged into your account.

3. For each item, fill in item quantities along with any additional choices and click

Add to Cart. (Figure 4)

4. Once all items have been added to your cart, click on **Check Out** in the cart.

(Figure 5)

Order	Figure 4 - Add Item to Cart	
1 Quantity \$6.99 Each		
Select your Toppings Choice of 3	Cancel Add to Cart	
Cucumbers 0 cal / serving		
Spinach 5 cal / serving		
Sweet Peppers 5 cal / serving		
Black Olives 25 cal / 1 tbsp.		
Bacon Slices - additional cost \$0.75 90 cal / 2 slices		
Special Instructions          Item is for:         e.g. Mike H             Cancel       Add to Cart	1 Item(s) in Cart View Related Items   Browse All	×
	1 + Chipotle Chicken Wrap	\$7.74 🧃
	Total	\$7.74
		Apply Promo Code <b>&gt;</b>
Figure 5 - Cart Check Out	Cancel Order	Check Out

## How to Place a Take-Out Order Online

#### **ORDER CHECK OUT**

Make sure you are logged into your account.

- 5. Review the order on Step 1 and click Continue. (Figure 6)
- 6. Select a date and time for the order on Step 2, and complete the applicable Pickup
- or Delivery information. (Figure 7)

Car	t		
Remove	Description		Quantity Unit Price Balance Figure 6 - Check Out
	Chipotle Chi Grilled Chicken & Cucumbers - (Select your To Sweet Peppers - (Select your To Bacon Silices -	east rubbed with Chipotle seasoning and garnished with Leaf Lettuce, Tomatoes an pings) pings)	I \$7.74 \$7.74 Step 1
Apply Promo	Code		Recalculate Product Cost: \$7.74
<b>, , , , , , , , , , , , , , , , , , , </b>		Prom	notional Code Apply
			Add More Items Cancel Continue
Orde	er Informa	ion	
Select a Dat	te		Figure 7 - Check Out
Previous	s Week		Next Week Step 2
Sund 27 <sup>t</sup>	day th	Monday Tuesday Wednesday Tr 28 <sup>th</sup> 29 <sup>th</sup> 30 <sup>th</sup>	Thursday Friday Saturday 31 <sup>st</sup> 1 <sup>st</sup> 2 <sup>nd</sup>
Select a Tir	me Slot		
	6:00 AM	Order by 4:30 AM Friday April 1 <sup>st</sup>	
	7:00 AM	Order by 5:30 AM Friday April 1 <sup>s</sup> Select a Time Slot	Delivery / Pickup
	8:00 AM	Order by 6:30 AM Friday April 1 <sup>s</sup> 12:00 PM	Your order will be ready at this time. *Method: Pick-up V
	9:00 AM	Order hu 7:20 AM Fridey And 45	Copy Contact Information:
	10:00 AM	Order by 7:30 AM Friday April 19 Change time	*Event Contact: Justin Case
	11:00 AM	Order by 9:30 AM Friday April 1 <sup>s</sup>	Contact Phone: 1235551234
	12:00 PM	Order by 10:30 AM Friday April 1	Contact Information
<u> </u>	1:00 PM	Order by 11:30 AM Friday April 1	Cell Phone: 1235554321
	2:00 PM	Order by 12:30 PM Friday April 1	
	3:00 PM	Order by 12.30 PM Friday April 15 Order by 1:30 PM Friday April 15	
	4:00 PM	Order by 1:30 PM Friday April 15	
	4:00 PM		
		Order by 3:30 PM Friday April 1 <sup>s</sup>	Return to Cart         Continue         Candidate
	6:00 PM	Order by 4:30 PM Friday April 1 <sup>s</sup> .	

© Copyright 2022 CaterTrax, Inc. All rights reserved. This document may not be copied in part or full without express written permission from CaterTrax, Inc. All violations will be prosecuted to the fullest extent of the law.



#### **ORDER CHECK OUT**

Make sure you are logged into your account.

7. Review Order Summary on Step 3 and, if correct, click Continue. (Figure 8)

- Order Su	mmary					
Customer Information		Delivery / Pickup Informatio	n			
First Name:	Justin	Ordering Option:	Take Out			
Last Name:	Case	Method:	Pick-up			
Email:	justin.case2022@hotmail.com	Event Contact:	Justin Case			
Phone:	585-270-2878	Contact Phone:	1235551234			
Cell Phone:	1235554321					
		Order Information				
		Pick-up/ Delivery Date:	Friday, 4/1/20	022		
		Earliest Pick-Up Time:	12:00 PM			
Description				Quantity	Unit Price	Balance
Chipotle Chicken W	rap			1	\$7.74	\$7.74
Grilled Chicken Breast rubbe	d with Chipotle seasoning and garnished with Leaf Lettuce, Tomatoes and C	aramelized Onions.				
Cucumbers - (Select your Toppings) Sweet Peppers - (Select your Toppings) Bacon Slices - additional - (Select your Toppings) - A						
				Prod	uct Cost:	4
					Balance:	: \$7.7
			Back	Cance		ontinue

#### Figure 8 - Check Out Step 3



### **COMPLETE ORDER CHECK OUT**

Make sure you are logged into your account.

8. Step 4 will have you Select your Payment Method, complete the required details, and

click Place Your Order. (Figure 9)

Figure 9 - Check	Payment Method	
Out Step 4		
our step 4	*Please Note: The final invoice may be re-calculated to satisfy special requests or additions to stand	ard offer.
	You MUST click the Process This Order button below to complete this order.	
	Enter Payment Information	
	Select a payment method Any saved online wallet entries are now listed under the appropriate payment method	
	*Payment Method: Select	
	CC Additional People (Optional):	
	email address(es) You may CC others on this order's correspondence (Please separate multiple email addresses with semicolons)	
	SSL Secure 128-bit erorgeton	
Any saved online wallet entries are now lis	ted under the appropriate payment method	
*Payment Method:	Credit Card V	ry Cancel Place Your Orde
*Card Type:	Visa V	
*First Name:	Justin	
*Last Name:	Case	
*Card Number:	4242424242424242	
*Expiration Date:	07 🗸 / 2025 🗸	
*Card Address:	123 Main St	
*Card City:	Rochester	
*Card Country:		
*Card State:	NEW YORK V	
*Card Postal/Zip Code:	14607	
Save Wallet Entry for Future Use:	<u>.</u>	
*Wallet Description:	Justin Case Card	
Make This My Default Credit Card:		
CC Additional People (Optional):		
email address(es) You may CC others on this order's correspondence (Please separate multiple email addresses with semicolons)		
500 SSL 128-b	Secure it encryption	
	Return to Summary Cancel Place Your Order	



### **MODIFYING EXISTING ORDERS**

Make sure you are logged into your account.

- 1. Access the **Account** located at the top right corner of the page.
- 2. Click on Manage and Repeat Orders or View All Account Options. (Figure 10)

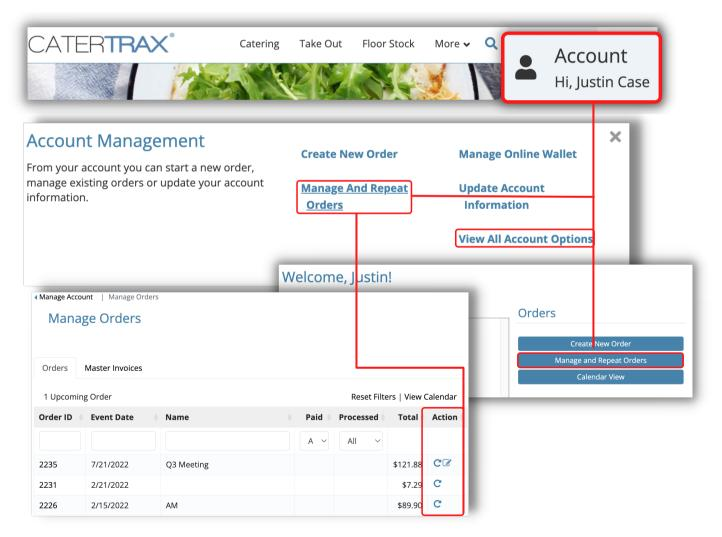


Figure 10 - My Account: Manage and Repeating Orders

## How to Place a Take-Out Order Online

#### **MODIFYING EXISTING ORDERS**

Make sure you are logged into your account.

3. To quickly *Repeat* an order, click on the **Repeat Order** icon **C** under the

Actions column, adding all existing items from the previous items to your cart to

begin Step 1 of the check out process. (Figure 11)

		Figu	ure 11 - Repeat Past Orders		
<ul> <li>Manage Acc</li> </ul>	count   Manage Orde	ers			
Mana	age Orders				
Orders	Master Invoices				
1 Upcom	1 Upcoming Order Reset Filters   View Calendar				
Order ID	Event Date	Name	Paid Processed Total Action		
2235	7/21/2022	Q3 Meeting	\$121.88 СС		
2231	2/21/2022		\$7.29		
	art		400.00 C		
Remove	Description Chipotle Chicken Wra Grilled Chicken Breast rubbed v Cucumbers - (Select Your Toppings) Bacon Silices - additional cos - (Select your Toppings) - Addi	with Chipotle seasoning and garnished with Leaf l			
Apply Pron			Recalculate Product Cost: \$7.74		
Арріу Ргон			Promotional Code Apply		
			Add More Items Cancel Continue		

## How to Place a Take-Out Order Online

### **MODIFYING EXISTING ORDERS**

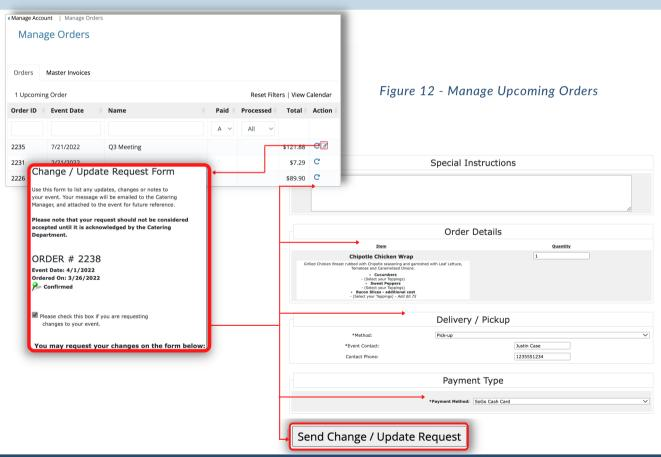
Make sure you are logged into your account.

4. To make changes to an upcoming order, click the **Request Change** icon

under the Actions column.

- 4a. Make changes to the necessary fields, then click **Submit Changes**. (Figure 12)
- \*All requested changes and notations will be displayed in the **Order Tracking** section of the

order.



### **QUESTIONS?**



3/25/22

Contact your local food services team.